



Panel Van Enterprise models include:

Comfort and convenience

Air conditioning

Front electric windows with one-touch operation and anti-pinch

Electrically adjustable, heated door mirrors

12V socket in cabin and cargo area

Cruise control with speed limiter

Rear parking sensors

Electronic Power Steering

Full 10" digital cluster

Paddles for regenerative braking selection. Three levels - light; medium; strong (Electric versions only)

12V socket in lower glove box (1 only in Cabin)

USB socket in cabin (dashboard)

Seating

Driver's seat (height, rake and reach adjustable with lumbar adjustment and armrest)

Dual passenger bench seat

Technology & Entertainment

Citroën Connect Box with Emergency and Assistance system

My Citroën Play Plus featuring 10" colour touchscreen R16 106T Michelin AGILIS 3 (B class) with Citroën Connect DAB radio, Bluetooth® handsfree, USB socket, bi-tuner, Apple CarPlay™, Android Auto™ and Coffee Break Alert (indicating 2 hours' continuous driving)

Safety & Security

Automatic lights

Automatic windscreen wipers

ESC with Hill Start Assist, ABS braking including EBA and EBFD

Remote central locking with deadlocking and separate locking for cabin/cargo area

Automatic door unlocking in event of accident

Automatic fuel cut-off in event of accident (diesel versions only)

Full steel bulkhead

High Beam Assist

Advanced Emergency Braking System

Lane Keeping Assist

Intelligent Speed Assistance

Driver Attention Alert

Driver & passenger airbags

Exterior features

Twin unglazed rear doors (opening to 180°)

16 inch steel wheels with black centre caps

Diesel (120PS only) - Tyre 215/65 R16 106/104H Goodyear (A class), Diesel (all others) - Tyre 215/65 R16 106T Michelin AGILIS (B class), Electric - Tyre 215/65

Twin sliding side doors

Side rubbing strips

Black Front/Rear Bumper, Door Handles, Side protection, Sliding Door Rail Cover



Click the trim names to compare features.















TEST DRIVE



Crew Van Enterprise models include:

Comfort and convenience

Air conditioning

Front electric windows with one-touch operation and anti-pinch

Electrically adjustable heated door mirrors

12V socket in cabin and cargo area

Cruise control with speed limiter

Rear parking sensors

Electronic Power Steering

Full 10" digital cluster

Paddles for regenerative braking selection. Three levels - light; medium; strong (Electric versions only)

12V socket in lower glove box (1 only in Cabin)

12V socket in load area (LHS at bottom of D-Pillar)

USB socket in cabin (dashboard)

Seating

Driver's seat (height, rake and reach adjustable with lumbar adjustment and armrest)

Dual passenger bench seat with storage tray

Three individually contoured seats in row 2 with two armrests and under-seat storage

Technology & Entertainment

Citroën Connect Box with Emergency and Assistance system

My Citroën Play Plus featuring 10" colour touchscreen with Citroën Connect DAB radio, Bluetooth® handsfree, USB socket, bi-tuner, Apple CarPlay™, Android Auto™ and Coffee Break Alert (indicating 2 hours' continuous driving)

Safety & Security

Automatic lights

Automatic windscreen wipers

ESC with Hill Start Assist, ABS braking including EBA and EBFD

Remote central locking with deadlocking and separate locking for cabin/cargo area

Automatic door unlocking in event of accident

Automatic fuel cut-off in event of accident (diesel versions only)

Full, toughened plastic bulkhead with polycarbonate window, fixed behind row 2 seats, insulated for sound Black Front/Rear Bumper, Door Handles, and temperature

Driver & Passenger Front, Curtain and Side-Impact Airbags

High Beam Assist

Advanced Emergency Braking System

Lane Keeping Assist

Intelligent Speed Assistance

Driver Attention Alert

Exterior features

Twin unglazed rear doors (opening to 180°)

16 inch steel wheels with black centre caps

Diesel (120PS only) - Tyre 215/65 R16 106/104H Goodyear (A class), Diesel (all others) - Tyre 215/65 R16 106T Michelin AGILIS (B class), Electric - Tyre 215/65 R16 106T Michelin AGILIS 3 (B class)

Twin glazed sliding side doors

Fixed side windows in row 2 with noise-reducing, dark tinted glass (to approx. 70% opacity)

Side rubbing strips

Side protection, Sliding Door Rail Cover



Click the trim names to compare features.

















Panel Van Driver models include:

Comfort and convenience

Digital rear view mirror and lateral side view

Reversing Camera with Top Rear Vision

Blind Spot Monitoring

Front & Rear Park Assist

Flankguard detection of fixed obstacles

Air conditioning

Front electric windows with one-touch operation and anti-pinch

Electrically folding and adjustable, heated door mirrors

12V socket in cabin and cargo area

Cruise control with speed limiter

Electronic Power Steering

Full 10" digital cluster

Paddles for regenerative braking selection. Three levels - light; medium; strong (Electric versions only)

12V socket in cabin

USB socket in cabin (dashboard)

1x USB socket in B-Pillar

Seating

Moduwork®: Dual passenger bench seat with fold-up outer seat, fold-down writing table in central seat back and storage under central seat

Driver's seat (height, rake and reach adjustable with lumbar adjustment and armrest)

Full steel bulkhead with Moduwork® load-through flap under outer passenger seat

Technology & Entertainment

Citroën Connect Box with **Emergency and Assistance system**

My Citroën Drive Plus featuring 10" colour touchscreen with Citroën Connect DAB radio, Bluetooth® handsfree, USB socket, bi-tuner, Apple CarPlay™, Android Auto™ and Coffee Break Alert (indicating 2 hours' continuous driving)

Citroën Connect Nav: Automatic connection via Citroën Connect Box.

Safety & Security

Automatic lights

Automatic windscreen wipers

ESC with Hill Start Assist, ABS braking including EBA and EBFD

Perimetric and volumetric, Thatcham category 1 approved alarm

Remote central locking with deadlocking and separate locking for cabin/cargo area

Automatic door unlocking in event of accident

Automatic fuel cut-off in event of accident (diesel versions only)

High Beam Assist

Advanced Emergency Braking System

Lane Keeping Assist

Intelligent Speed Assistance

Driver Attention Alert

Driver & passenger airbags

Exterior features

Painted front bumper

Painted rear bumper (M only)

Painted rear bumper corners; centre section remains black (XL only)

Painted exterior rear view mirror cover

Painted exterior handles

Painted decor strips (side mouldings)

Fog lights

Eco LED Headlamps with integrated daytime running lights

Twin unglazed rear doors (opening to 180°)

17 inch steel wheels with 'Pentagon' wheel covers

Tyre 215/60 R17 C 104H Michelin AGILIS(C class)

Twin sliding side doors

Exterior Look Pack: Painted Front bumper, Painted Rear Bumper (Medium only), Painted Rear Bumper Corners; Centre section remains black (Long only), Painted exterior rear view mirror cover, Painted exterior handles, Painted side mouldings - Painted black not body colour, Painted Sliding Door Rail Cover, Fog lamps



Click the trim names to compare features.



















Crew Van Driver models include:

Comfort and convenience

Digital rear view mirror and lateral side view

Reversing Camera with Top Rear Vision

Blind Spot Monitoring

Front & Rear Park Assist

Flankguard detection of fixed obstacles

Air conditioning

Front electric windows with one-touch operation and anti-pinch

Electrically folding and adjustable, heated door mirrors

12V socket in cabin and cargo area

Cruise control with speed limiter

Electronic Power Steering

Full 10" digital cluster

Paddles for regenerative braking selection. Three levels - light; medium; strong (Electric versions only)

12V socket in lower glove box (1 only in Cabin)

12V socket in load area (LHS at bottom of D-Pillar)

USB socket in cabin (dashboard)

Seating

Driver's seat (height, rake and reach adjustable with lumbar adjustment and armrest)

Dual passenger bench seat with storage tray

Three individually contoured seats in row 2 with two armrests and under-seat storage

Technology & Entertainment

Citroën Connect Box with **Emergency and Assistance system**

My Citroën Drive Plus featuring 10" colour touchscreen with Citroën Connect DAB radio, Bluetooth® handsfree, USB socket, bi-tuner, Apple CarPlay™, Android Auto™ and Coffee Break Alert (indicating 2 hours' continuous driving)

Citroën Connect Nav: Automatic connection via Citroën Connect Box.

Two USB sockets in B-Pillar

Safety & Security

Automatic lights

Automatic windscreen wipers

ESC with Hill Start Assist, ABS braking including EBA and EBFD

Perimetric and volumetric, Thatcham category 1 approved alarm

Remote central locking with deadlocking and separate locking for cabin/cargo area

Automatic door unlocking in event of accident

Full, toughened plastic bulkhead with polycarbonate window, fixed behind row 2 seats, insulated for sound and temperature

Driver & Passenger Front, Curtain and Side-Impact Airbags

High Beam Assist

Advanced Emergency Braking System

Lane Keeping Assist

Intelligent Speed Assistance

Driver Attention Alert

Exterior features

Painted front bumper

Painted rear bumper (M only)

Painted rear bumper corners; centre section remains black (XL only)

Painted exterior rear view mirror cover

Painted exterior handles

Painted decor strips (side mouldings)

Fog lights

Eco LED Headlamps with integrated daytime running lights

Twin unglazed rear doors (opening to 180°)

17 inch steel wheels with 'Pentagon' wheel covers

Tyre 215/60 R17 C 104H Michelin AGILIS(C class)

Twin glazed sliding side doors

Fixed side windows in row 2 with noise-reducing, dark tinted glass (to approx. 70% opacity)

Exterior Look Pack: Painted Front bumper, Painted Rear Bumper (Medium only), Painted Rear Bumper Corners; Centre section remains black (Long only), Painted exterior rear view mirror cover, Painted exterior handles, Painted side mouldings - Painted black not body colour, Painted Sliding Door Rail Cover, Fog lamps



Click the trim names to compare features.

















NEW CITROËN Ë-DISPATCH ELECTRIC

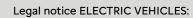
Prices

Т	`rim	787	ELECTRIC	Makimum i. Danum i.	Loads.	Gross Ve.	Soht Chicle WLTD	LCDV Codes	Basic MRR	Governr grant	
Panel Van E	Interprise	М	ë-Dispatch Panel Van M 75kWh Enterprise	1001	5.3	3011	0	2CK0F2NETFTXA0K0	£41,210	£5,000	£36,210
		XL	ë-Dispatch Panel Van XL 75kWh Enterprise	1001	6.1	3044	0	2CK0F3NETFTXA0K0	£42,010	£5,000	£37,010
Panel V	an Driver	М	ë-Dispatch Panel Van M 75kWh Driver	1001	5.3	3021	0	2CK0F2NETFTX9QK0	£43,885	£5,000	£38,885
		XL	ë-Dispatch Panel Van XL 75kWh Driver	1001	6.1	3053	0	2CK0F3NETFTX9QK0	£44,685	£5,000	£39,685
Crew Van E	nterprise	М	ë-Dispatch Crew Van M 75kWh Enterprise	940	3.2	3094	0	2CK0F7NETFTXA0K0	£43,910	£5,000	£38,910
		XL	ë-Dispatch Crew Van XL 75kWh Enterprise	924	4.0	3100	0	2CK0FLNETFTXA0K0	£44,110	£5,000	£39,110
Crew V	an Driver	М	ë-Dispatch Crew Van M 75kWh Driver	937	3.2	3100	0	2CK0F7NETFTX9QK0	£46,585	£5,000	£41,585
		XL	ë-Dispatch Crew Van XL 75kWh Driver	915	4.0	3100	0	2CK0FLNETFTX9QK0	£46,785	£5,000	£41,785

Please note: The above LCDV codes are for England, Wales and Scotland. For Northern Ireland the 'TX' is replaced with 'T0'.

All information and prices correct at time of publication, but are subject to change at any time without prior notice (which may occur as a result of matters including, but not limited to, any changes in legislation and/or any changes by the government). Please see our Prices and Specifications brochures or contact your local Citroën Retailer for the most up-to-date prices and specification details for all models. CO₂ figures above are for a standard vehicle without any additional optional equipment. The addition of optional extras could increase the certified CO₂ emission output.

- * Driver versions benefit from the EXTENSO® seat which provides an additional load length of 1162mm and increases the load volume
- compared to the fuel consumption and CO₂ values of other vans tested to the same technical standard. The fuel consumption achieved, and CO₂ produced, in real world conditions will depend upon a number of factors including, but not limited to: the accessories fitted (pre and post registration); variations in weather; driving styles and vehicle load. The WLTP (Worldwide Harmonised Light Vehicles Test Procedure) is used to measure fuel consumption and CO₂ figures.
- Delivery to Retailer and Number Plates, Government First Registration
- ^ The Government PiVG is worked out at 35% of the Base Vehicle Price (incl. VAT) and including any discounts applied up to a maximum



The range and electric consumption figures mentioned comply with the WLTP test procedure, on the basis of which new vehicles are type approved from 1 September 2018. They may vary depending on actual conditions of use and on different factors such as: speed, thermal comfort on board the vehicle, driving style and outside temperature. The charging time depends in particular on the power of the charger on board the vehicle, the charging cable and the type and power of the charging station used.

















Prices

Trim		DIESEL	Maximum ingi	Load Sp.	Gross Vehi	With Co.	LCDV Codes	Basic MRRP†
Panel Van Enterprise	М	Dispatch Panel Van M BlueHDi 120 S&S 6-speed Manual Enterprise	1182	5.3	2830	164-191	2CK0F2NP7KTXA0K0	£28,040
	М	Dispatch Panel Van M BlueHDi 145 6-speed Manual Enterprise	1384	5.3	3100	191-216	2CK0F2NWR6TXA0K0	£29,340
	М	Dispatch Panel Van M BlueHDi 145 S&S EAT8 Auto Enterprise	1349	5.3	3100	186-215	2CK0F2NWR1TXA0K0	£30,840
	XL	Dispatch Panel Van XL BlueHDi 120 S&S 6-speed Manual Enterprise	1130	6.1	2830	169-193	2CK0F3NP7KTXA0K0	£28,940
	XL	Dispatch Panel Van XL BlueHDi 145 6-speed Manual Enterprise	1315	6.1	3070	191-216	2CK0F3NWR6TXA0K0	£30,240
	XL	Dispatch Panel Van XL BlueHDi 145 S&S EAT8 Auto Enterprise	1329	6.1	3100	186-215	2CK0F3NWR1TXA0K0	£31,740
Panel Van Driver	М	Dispatch Panel Van M BlueHDi 120 S&S 6-speed Manual Driver	1173	5.3	2830	164-191	2CK0F2NP7KTX9QK0	£30,715
	М	Dispatch Panel Van M BlueHDi 145 6-speed Manual Driver	1375	5.3	3100	191-216	2CK0F2NWR6TX9QK0	£32,015
	XL	Dispatch Panel Van XL BlueHDi 120 S&S 6-speed Manual Driver	1121	6.1	2830	169-193	2CK0F3NP7KTX9QK0	£31,615
	XL	Dispatch Panel Van XL BlueHDi 145 6-speed Manual Driver	1335	6.1	3100	191-216	2CK0F3NWR6TX9QK0	£32,915
Crew Van Enterprise	М	Dispatch Crew Van M BlueHDi 145 6-speed Manual Enterprise	1242	3.2	3060	191-216	2CK0F7NWR6TXA0K0	£32,040
	XL	Dispatch Crew Van XL BlueHDi 145 6-speed Manual Enterprise	1172	4.0	3030	191-216	2CK0FLNWR6TXA0K0	£32,240

Please note: The above LCDV codes are for England, Wales and Scotland. For Northern Ireland the 'TX' is replaced with 'T0'.



New Dispatch Crew Van and Dispatch

The spacious Crew Van can seat six and up to 4m³ of cargo volume.











All information and prices correct at time of publication, but are subject to change at any time without prior notice (which may occur as a result of matters including, but not limited to, any changes in legislation and/or any changes by the government). Please see our Prices and Specifications brochures or contact your local Citroën Retailer for the most up-to-date prices and specification details for all models. CO₂ figures above are for a standard vehicle without any additional optional equipment. The addition of optional extras could increase the certified CO₂ emission output.

^{*} Driver versions benefit from the EXTENSO® seat which provides an additional load length of 1162mm and increases the load volume by 0.5m³.

^{**} WLTP figures shown are for comparison purposes and should only be compared to the fuel consumption and CO₂ values of other vans tested to the same technical standard. The fuel consumption achieved, and CO₂ produced, in real world conditions will depend upon a number of factors including, but not limited to: the accessories fitted (pre and post registration); variations in weather; driving styles and vehicle load. The WLTP (Worldwide Harmonised Light Vehicles Test Procedure) is used to measure fuel consumption and CO₂ figures.

[†] All Manufacturer's Recommended Basic Prices are exclusive of VAT, Delivery to Retailer and Number Plates, Government First Registration Fee and Vehicle Excise Duty.

[^] The Government PiVG is worked out at 35% of the Base Vehicle Price (incl. VAT) and including any discounts applied up to a maximum

Equipment

	oën Connect DAB radio, ndroid Auto™ and coffee ours' continuous driving) en with Citroën Connect oi-tuner, Apple CarPlay™, ours' continuous driving) ncy & Assistance system omfort and convenience operation and anti-pinch Air conditioning ontrol with speed limiter Rear parking sensors view, Reversing Camera guard detection of fixed otric folding door mirrors	Crew Var		
 Standard equipment Cost option 	Enterprise	Driver Driver	Enterprise	Driver /
Technology and entertainment				
My Citroën Play Plus featuring 10" Colour touchscreen with Citroën Connect DAB radio, Bluetooth® handsfree, USB socket, bi-tuner, Apple CarPlay™, Android Auto™ and coffee break alert (indicating 2 hours' continuous driving)	•		•	
My Citroën Drive Plus featuring 10" Colour touchscreen with Citroën Connect Navigation and DAB radio, Bluetooth® handsfree, USB socket, bi-tuner, Apple CarPlay™, Android Auto™ and coffee break alert (indicating 2 hours' continuous driving)	0	•	0	•
Citroën Connect Box with Emergency & Assistance system	•	•	•	•
Comfort and convenience				
Front electric windows with 'one-touch' operation and anti-pinch	•	•	•	•
Air conditioning	•	•	•	•
Cruise Control with speed limiter	•	•	•	•
Rear parking sensors	•	•	•	•
Dynamic Surround View: Digital rear view mirror and lateral side view, Reversing Camera with Top Rear Vision, Blind Spot Monitoring, Front Park Assist, Flankguard detection of fixed obstacles, electric folding door mirrors	0	•	0	•
Dashboard: Mistral Black with Liquid Palladium decor strip in mid-section	•	•	•	•
Full 10" digital cluster	•	•	•	•
Multi-function trip computer	•	•	•	•
12 volt socket in cabin	•	•	•	•
12 volt socket in cargo area	•	•	•	•
USB socket in cabin	•	•	•	•
Two USB sockets in B-Pillar			•	
Electronic Power Steering (EPS)	•	•	•	•
Height and reach adjustable steering wheel with steering wheel mounted controls	•	•	•	•
Paddles for regenerative braking selection. Three levels – light; medium; strong (Electric versions only)	•	•	•	•
AT shifting by e-Toggle and Shift paddles including in steering wheel (Automatic only)	•	•	•	•

^{*} Additional terms & conditions apply to Connected Services, including customer acceptance of location sharing prior to activation. Subject to subscription - after you have taken delivery of your vehicle, please click here to subscribe.

	/			
		Panel \	/an	Crew Van
	Enterprise	Driver S	Enterprise	Oriver.
Lighting and visibility				
Halogen Headlamp with integrated daytime running lights	•		•	
Eco LED Headlamps with integrated daytime running lights		•		•
High level third brake light	•	•	•	•
Automatic on/off headlight control	•	•	•	•
Automatic two-speed and intermittent front wipers	•	•	•	•
Electrically adjustable heated door mirrors	•	•	•	•
Manually folding door mirrors	•		•	
Electrically folding heated door mirrors with temperature sensor (painted black as standard)		•		•
Fog lights		•		•
Safety and security				
Electronic Stability Control and ABS with Hill Start Assist, EBA and EBFD	•	•	•	•
Perimetric and volumetric, Thatcham category 1 approved alarm	0	•	0	•
Remote central locking with deadlocking. Selective cabin and cargo area locking via 3-button plip remote control key (x2)	•	•	•	•
Dashboard mounted central locking push button and auto locking above 7 mph	•	•	•	•
Rolling code transponder immobiliser (Thatcham approved)	•	•	•	•
Lockable fuel cap (diesel versions only)	•	•	•	•
Automatic door unlocking in event of accident	•	•	•	•
Automatic fuel cut-off in event of accident (diesel versions only)	•	•	•	•
Driver and front passenger's airbags with passengers' airbag deactivate switch	•	•	•	•
Front lateral airbags	0	0	•	•
Height-adjustable 3-point pre-tensioner seat belts with force limiter (central seatbelt on dual passenger seat not height adjustable and no pre-tensioner)	•	•	•	•
Unfastened seat belt warning for driver, front passengers (with dual bench or single passenger seat) and row 2 on Crew Van	•	•	•	•
High Beam Assist	•	•	•	•
Advanced Emergency Braking System	•	•	•	•
Lane Keeping Assist	•	•	•	•
Intelligent Speed Assistance	•	•	•	•
Driver Attention Alert	•	•	•	•

















Equipment

• Standard equipment • Cost option	Enterpris	Panel		Crew Var
Doors and windows				
Twin unglazed rear doors, opening to 180°	•	•	•	•
Twin sliding side doors (manually operated)	•	•	•	•
Laminated acoustic windscreen	•	•	•	•
Front windows tinted to 30% opacity	•	•	•	•
Fixed side windows in row 2 with noise-reducing, dark tinted glass (to approx. 70% opacity)			•	•
Seating	_	_	_	
Driver's seat height, rake and reach adjustable with lumbar adjustment and armrest	•	•	•	•
Front seats with height-adjustable head restraints	•	•	•	•
Dual front passenger bench seat with under-seat storage tray	•		•	•
Moduwork®: dual passenger bench seat with fold-up outer seat, fold-down writing table in central seat back and storage under central seat	0	•		
Three individually contoured seats in row 2 with two armrests and under-seat storage			•	•
Interior features, storage and load carrying				
Dashboard storage areas	•	•	•	•
Closed upper and open lower glove boxes	•	•	•	•
Front door pockets with 1.5 litre bottle holders	•	•	•	•
Cup holders for driver and passenger at top of dashboard	•	•	•	•
Storage tray under front passenger seats	•		•	•
Storage under squab of central passenger seat		•		
Hard plastic floor protection in cabin	•	•	•	•
Full steel bulkhead with clothes hook	•			
Full steel bulkhead with Moduwork® load-through flap under outer passenger seat		•		
Full toughened plastic bulkhead with polycarbonate window fixed behind row 2 seats, insulated for sound and temperature			•	•
Load tie-down hooks in cargo area (6 in M versions, 8 in XL versions)	•	•		
Load tie-down hooks in cargo area (4 in M versions, 6 in XL versions)			•	•

^{*} Additional terms & conditions apply to Connected Services, including customer acceptance of location sharing prior to activation. Subject to subscription after you have taken delivery of your vehicle, please <u>click here</u> to subscribe.

		Panel V	/an	Crew \	/an
	Enterprise	Driver	Enterprise	Driver Driver	
Wheels, tyres and exterior style					
Puncture repair kit	•	•	•	•	
Tyre pressure monitor	•	•	•	•	
16 inch steel wheels with black centre caps	•		•		
17 inch steel wheels with full wheel cover		•		•	
Black front and rear bumpers, side rubbing strips, exterior door handles and door mirrors	•		•		
Painted front bumper		•		•	
Painted rear bumper (M only)		•		•	
Painted rear bumper corners (centre section of rear bumper not painted on XL versions. Incompatible with Passion Red or special paint)		•		•	
Painted exterior handles		•		•	
Painted decor strips (side mouldings)		•		•	
Instruments					
Rev counter with maintenance and gear efficiency indicators (GEI) – diesel versions	•	•	•	•	
Multi-function on-board trip computer	•	•	•	•	
Door opening warning and audible lights-on warning	•	•	•	•	
Towing					
Preparation for towbar: wiring and connector for towbar interface	•	•	•	•	
Electric vehicle specific					
7KW On Board Charger with Mode 3 charging cable – 6 metres (for use with wallbox)	•	•	•	•	
Remote temperature pre-conditioning (requires ë-Remote Control service subscription)	•	•	•	•	
AVAS: Acoustic Vehicle Alerting System – generates a sound when travelling at low speed, audible outside the vehicle for pedestrian safety	•	•	•	•	
Electric Parking Brake (Standard on electric versions only)	•	•	•	•	













NEW CITROËN Ë-DISPATCH & DISPATCH

All Manufacturer's Recommended Basic Prices are exclusive of VAT.

Options

Standard equipment

* Additional terms & conditions apply to Connected Services, including customer acceptance of location sharing prior to activation. Subject to subscription - after you have taken delivery of your vehicle, please click here to subscribe.

	Panel Va	n /	Crew '	Van /
, , , , , , , , , , , , , , , , , , ,		/.so		
Enterprise	Onico /	Enterprise	Driver /	

				Option code	Technology and entertainment
•	£650	•	£650	ZJA9	Connect Nav Pack: My Citroën Drive Plus featuring 10" Colour touchscreen with Citroën Connect Navigation & DAB radio, Bluetooth® handsfree, USB socket, bi-tuner, Apple CarPlay™, Android Auto™ and coffee break alert (indicating 2 hours' continuous driving) - Includes Real Time Traffic updates and SpeedCam subscription - 6 month subscription. Front fog lights and electrically folding mirrors
					Seating, comfort and convenience
	£0		£0	WAAS ³	Individual front passenger seat with armrest. Height adjustable driver's seat with lumbar adjustment and armrest
£300	£300	£500	£500	NA03	Winter Pack: Heated driver seat with controls on the seat, Side airbags 1st row driver and passenger thorax in the seats + curtain for the head, Heated Leather Steering Wheel
		•	£350	WAAT ⁴	Moduwork ®: dual passenger bench seat with fold-up outer seat, fold-down writing table in central seat back and storage under central seat. Height adjustable driver's seat with lumbar adjustment and armrest
•	£350	•	£350	WYAX	Camera Pack: Visiopark 180° (Rear Parking Camera)
•	£850	•	£850	J6RZ	Camera Pack with Connected Navi (WYAX and ZJA9 combined): Visiopark 180° Rear Parking Camera, Navigation IVI HIGH: HD, Power-Folding Mirror, Fog lamps, 12V socket in load area (LHS at bottom of D-Pillar)
•	£1,350	•	£1,250	J6S1 ² (for Crewvan only, order WYAZ & ZJA9)	Dynamic Surround View with Connected Navi Pack (ZJA9): Digital rear view mirror and lateral side view, Front & Rear Park Assist, Flankguard detection of fixed obstacles, Visiopark 180, Blind spot detection, Navigation IVI HIGH: HD, Power-Folding Mirror, Fog lamps, 12V socket in load area (LHS at bottom of D-Pillar)
£950	£950	£950	£950	ZVKS - MT¹ ZVKT - AT	Drive Assist Pack: MT: Active Cruise Control - System can reduce speed down to 30 kmh, AT: Stop & Go - System can bring vehicles to complete stop, Leather heated steering wheel, Electric Parking Brake

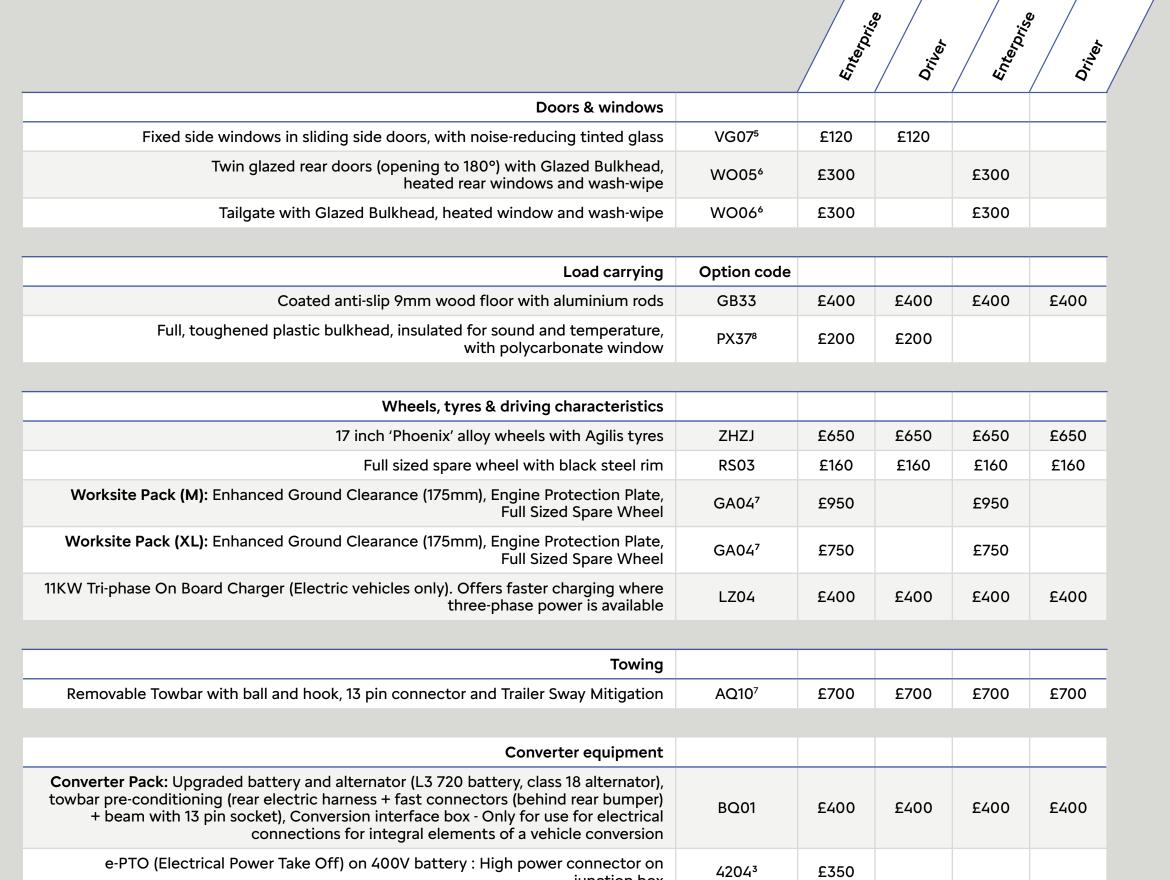
1	Not available on BlueHDi 120 S&S 6-speed Manual ve	rsions.
---	--	---------

² Not available with Tailgate or Glazed Rear Doors.

AB08

£225


£225



junction box

Connect Nav Pack SpeedCam subscription

The SpeedCam subscription service helps you identify situations which require increased attention by sending you both audible and visual alerts (subject to settings). Within the UK the service highlights different types of speed cameras, and red light cameras, as well as accident black spots. While the service is operational across most of Europe, it adapts as necessary when travelling in different countries to ensure the local laws with respect to Speed Camera identification are followed. This option can be added to your Citroën Connect Nav subscription at any time. Please visit https://services-store.citroen.co.uk/ to subscribe.













Safety and security

Perimetric and volumetric, Thatcham category 1 approved alarm





Panel Van

Crew Van

³ Not available with Moduwork[®].

⁴ Brings full steel bulkhead with load-through flap under outer passenger seat.

⁵ Approx. 30% opacity.

⁶ Includes Central Rear view mirror, Prismatic. Not available with WYAZ/J6S1.

⁷ Diesel only.

⁸ WO05 & PX37 ordered together also then include RL02: Central Rear view Mirror Prismatic.

NEW CITROËN Ë-DISPATCH & DISPATCH

All Manufacturer's Recommended Basic Prices are exclusive of VAT.

Also includes a fleet management service offer....



Preventative Maintenance

For 4 Years for customers managed by DEALERS

(B2C & SME)

The Preventative Maintenance Service via Free2Move is designed to help monitor and optimise the health of commercial vehicle fleets, offering support through live alerts and upcoming maintenance reports. This makes it easier for fleet managers to keep their vehicles in good working condition, saving time and money.

- Fleet Dashboard View
- Maintenance Tracking
- Report via Email
- Vehicle Health Alerts
- Van Maintenance Appointment

Customers can upgrade (via subscription) to Connect Fleet. This management platform is a full version opening up a broader spectrum of possibilities. With Connect Fleet customers can optimise the use of their vehicles by gaining access to consumption reports, mechanical alerts, eco driving and driving behaviour reports and vehicle geolocation in the event of theft in real time.

For more details click here

For contact <u>click here</u>

4 YEARS TRANSFERABLE



OR

Fleet Management Data Pack

For 4 Years for customers managed by NSC KAMs

(Major Fleets, RAC & Leasing)

Natively embedded telematics data via MyCitroën is already included in vehicle purchase for eligible vehicles. This enables a multitude of fleet management use cases to boost fleet efficiency, safety and sustainability, including:

- Fuel Management
- Vehicle Health Monitoring & Maintenance Management
- Route Optimisation
- Driver Monitoring
- EV Charging Management

Benefits for Fleet Customers

- Compatible with any Fleet Management Service Provider
- No expenses for aftermarket device, no additional data costs for customer
- No downtime for installation
- Seamless, immediate and zero-touch activation, rapid deployment at scale
- · As telematics system is fully integrated in vehicle, data source is primary and will not be a third party approximation.

For more details click here

For contact click here

4 YEARS NON-TRANSFERABLE
















Colours, wheels and interior

Body colours













(S) Special colours (M) Metallic (F) Flat

Option availability varies according to version/engine/trim level. Some options are only available as part of a pack. Please refer to the options page for further information. Special colours subject to extended lead times and are not available on Driver Edition.

Wheels



16 inch steel wheels with black centre cap

Standard on Enterprise.



17 inch steel wheels with 'Pentagon' wheel cover

Standard on Driver.



17 inch 'Phoenix' alloy wheels

Optional on Enterprise and Driver.

Interior ambience















Technical - Electric

Battery Electric Vehicle 75 kWh **Electric Motor** Lithium-ion 75 kWh Battery WLTP Range (Combined) 194 miles to 230 miles WTLP Range (City) 195 miles to 314 miles Max torque CEE Nm/rpm 270 / 3674 Max power CEE (kW (hp)/rpm) 100 (136) / 5500 Charging times 8A Domestic electrical plug (1.8kW) 36 hours 45 minutes Single Phase 32A Wallbox (7.4kW) 11 hours 20 minutes Three Phase 16A Wallbox (11kW) 7 hours 30 minutes Quick Charge – DC Current (100 kW) 5-80% 45 minutes **Transmission** Gearbox Automatic electric drive with fixed gear ratio

81

Legal notice ELECTRIC VEHICLES:

The range and electric consumption figures mentioned comply with the WLTP test procedure, on the basis of which new vehicles are type approved from 1st September 2018.

Max speed (mph)

The charging time depends in particular on the power of the charger on board the vehicle, the charging cable and the type and power of the charging station used.

Electric information at your fingertips

New Citroën ë-Dispatch is designed with one priority: to make its day-to-day use easier. At a glance, you can see the battery charge level and the power consumption


of electrical equipment including the heating and air conditioning, thanks to dedicated gauges in the instrument panel and the 10" touchscreen.





Everything you need to charge

Citroën have partnered with Octopus Energy to provide everything you need for your new Citroën ë-Dispatch, including a tariff, charger and a solution for charging on the go making owning an electric vehicle easier and hassle-free. Click here for more information.











Performance (All figures driver alone)





They may vary depending on actual conditions of use and on different factors including (but not limited to):

⁻ thermal comfort on board the vehicle

driving style

outside temperature.

Technical - Diesel

	,	,	,
	BlueHDi 120 S&S	BlueHDi 145	BlueHDi 145 S&S EAT8 automatic
Engine			
Capacity (cc)	1499	1997	1997
Cylinders / Valves	4 / 16	4 / 16	4 / 16
Max power CEE bhp (kW) /rpm	120 (88) / 3500	144 (106) / 3750	144 (106) / 3750
Max torque CEE Nm (lb/ft) /rpm	300 (221) / 1750	340 (251) / 2000	370 (273) / 2000
Bore and stroke (mm)	75 x 84.8	85 x 88	85 x 88
Fuel system	Diesel - High pressure turbo- charged direct injection	Diesel - High pressure turbo-charged direct injection	Diesel - High pressure turbo-charged direct injection
Euro status	Euro 6D ISC FCM (RDE Step 2)	Euro 6D ISC FCM (RDE Step 2)	Euro 6D ISC FCM (RDE Step 2)
Stop & Start system	•		•
Transmission			
Gearbox	Manual	Manual	Automatic
Number of gears	6	6	8
Performance (All figures driver alone)			
Max speed (mph)	99	106	106
Full tank capacity Litres (gallons)	70 (15.4)	70 (15.4)	70 (15.4)
AdBlue® tank capacity Litres (gallons)	22.5 (4.95)	22.5 (4.95)	22.5 (4.95)
Brakes Front/Rear		Ventilated discs / Solid discs	

Vehicles with BlueInjection technology will need regular AdBlue® top-ups also between servicing requirements. An indicator integrated into the on-board computer will warn you when you need to top up. For more information, contact your local Citroen dealer. In accordance with regulations R (EC) No. 715/2007 and R (EC) No. 692/2008 (in the versions respectively applicable).

Dynamic surround view

Incorporates a digital rear-view mirror with cameras above the rear door and in the nearside exterior door mirror, extending the view of traditional rear view mirrors.

The system features include:

- · Side blind spot detection Enables the driver to clearly see obstacles on the nearside.
- Visiopark 180° rear parking camera Working with 12 parking sensors enables safer reversing as the driver is now able to view a larger area via the digital display screen. Automatically activates when reverse gear is engaged or the rear doors are opened.















CO₂ & Fuel Economy

		WLTP Economy Combined Litres/100km WLTP Economy Combined mpg				WLTP CO₂ Emissions (g/km)*		
		Vehicle Low	Vehicle High	Vehicle Low	Vehicle High	Vehicle Low	Vehicle High	
	Enterprise Panel Van							
М	BlueHDi 120 S&S 6-speed Manual	6.3	7.3	44.8	38.7	164	191	
М	BlueHDi 145 6-speed Manual	7.3	8.3	38.7	34.0	191	216	
М	BlueHDi 145 S&S EAT8 Auto	7.1	8.2	39.8	34.4	186	215	
XL	BlueHDi 120 S&S 6-speed Manual	6.5	7.4	43.5	38.2	169	193	
XL	BlueHDi 145 6-speed Manual	7.3	8.3	38.7	34.0	191	216	
XL	BlueHDi 145 S&S EAT8 Auto	7.1	8.2	39.8	34.4	186	215	
	Driver Panel Van							
М	BlueHDi 120 S&S 6-speed Manual	6.3	7.3	44.8	38.7	164	191	
М	BlueHDi 145 6-speed Manual	7.3	8.3	38.7	34.0	191	216	
XL	BlueHDi 120 S&S 6-speed Manual	6.5	7.4	43.5	38.2	169	193	
XL	BlueHDi 145 6-speed Manual	7.3	8.3	38.7	34.0	191	216	
	Enterprise Crew Van							
М	BlueHDi 145 6-speed Manual	7.3	8.3	38.7	34.0	191	216	
XL	BlueHDi 145 6-speed Manual	7.3	8.3	38.7	34.0	191	216	

factors including, but not limited to: the accessories fitted (pre and post registration); variations in weather; driving styles and vehicle load. The WLTP (Worldwide Harmonised Light Vehicles Test Procedure) is used to measure fuel consumption and CO₂ figures. The CO₂ figures display a

range to reflect the highest value for the highest emitting version with all available options added, through to a minimum value to represent the lowest emitting version in standard specification.















^{*} WLTP figures shown are for comparison purposes and should only be compared to the fuel consumption and CO₂ values of other vans tested to the same technical standard. The fuel consumption achieved, and CO₂ produced, in real world conditions will depend upon a number of

Weights & Loads

		Gross Vehicle Weight (GVW)	Kerb weight ¹	Maximum indicative payload ²	Max plated front axle ³	Max plated rear axle ³	Gross Train Weight (GTW)	Max. braked towing weight ⁴	Max. unbraked towing weight	Max. towball weight	Number of seats
	Enterprise Panel Van										
М	ë-Dispatch 75 kWh	3011	2010	1001	1500	1800	4011	1000	750	60	3
М	BlueHDi 120 S&S 6-speed Manual	2830	1648	1182	1500	1800	4230	2000	750	80	3
М	BlueHDi 145 6-speed Manual	3100	1716	1384	1500	1800	5000	2500	750	100	3
М	BlueHDi 145 S&S EAT8 Auto	3100	1751	1349	1500	1800	4900	2500	750	100	3
XL	ë-Dispatch 75 kWh	3044	2043	1001	1500	1800	4044	1000	750	60	3
XL	BlueHDi 120 S&S 6-speed Manual	2830	1700	1130	1500	1800	4230	2000	750	80	3
XL	BlueHDi 145 6-speed Manual	3070	1755	1315	1500	1800	5000	2500	750	100	3
XL	BlueHDi 145 S&S EAT8 Auto	3100	1771	1329	1500	1800	4900	2500	750	100	3
	Driver Panel Van										
М	ë-Dispatch 75 kWh	3021	2020	1001	1500	1800	4021	1000	750	60	3
М	BlueHDi 120 S&S 6-speed Manual	2830	1657	1173	1500	1800	4230	2000	750	80	3
М	BlueHDi 145 6-speed Manual	3100	1725	1375	1500	1800	5000	2500	750	100	3
XL	ë-Dispatch 75 kWh	3053	2052	1001	1500	1800	4053	1000	750	60	3
XL	BlueHDi 120 S&S 6-speed Manual	2830	1709	1121	1500	1800	4230	2000	750	80	3
XL	BlueHDi 145 6-speed Manual	3100	1765	1335	1500	1800	5000	2500	750	100	3
	Enterprise Crew Van										
М	ë-Dispatch 75 kWh	3094	2154	940	1500	1800	4094	1000	750	60	6
М	BlueHDi 145 6-speed Manual	3060	1818	1242	1500	1800	5000	2500	750	100	6
XL	ë-Dispatch 75 kWh	3100	2176	924	1500	1800	4100	1000	750	60	6
XL	BlueHDi 145 6-speed Manual	3030	1858	1172	1500	1800	5000	2500	750	100	6
	Driver Crew Van										
М	ë-Dispatch 75 kWh	3100	2163	937	1500	1800	4090	1000	750	60	6
XL	ë-Dispatch 75 kWh	3100	2185	915	1500	1800	4100	1000	750	60	6

All figures in KG unless stated.

(1) Without driver. Kerb weight is calculated for a European base specification vehicle including oil, water, lubricants, tools, spare wheel and 90% full fuel tank. Weights may change with the addition of equipment.

(2) Maximum indicative payload is calculated as the difference between GVW and kerb weight. However, due to manufacturing tolerances and differences in the specification of UK vehicles, the mass in service figure provides a closer indication of the vehicle weight and therefore enables a more realistic payload to be calculated. An individual vehicle must be weighed to establish the exact kerb weight and payload applicable to that vehicle. It is the responsibility of the driver to ensure the vehicle is operated within the legal limits.

(4) Maximum recommended towing weight within limits of GTW.













Dimensions

Exterior

Interior

Panel Van & Crew Van				
(mm)	М	XL		
Wheelbase	3275			
Overall length	4981	5331		
Overall height	1904	1935		
Width (excluding door mirrors)	1920			
Width (including door mirrors)	2204			
Front overhang	904			
Rear overhang	802	1152		
Minimum Ground Clearance	150			
Minimum Ground Clearance (with Worksite Pack)	175			

Panel Van				
(mm)	М	XL		
Load length at mid-height	2185	2535		
Load length at floor (without Moduwork®)*	2512	2862		
Load length at floor (with Moduwork®)*	3674	4024		
Load width between wheel arches	1258			
Max. load width	1636			
Max. load height	1397			
Load volume m³ (without Moduwork®)	5.3	6.1		
Load volume m³ (with Moduwork®)	5.8	6.6		

Note: Measurements quoted are based on a non ply van delivered from the factory.

*Load length at floor along centre is impacted by rear door locking mechanism (by approximately 50mm)

Dimensions of doors

Panel Van & Crew Van				
(mm)	М	XL		
Max. width of side door	935			
Max. height of side door	1241			
Max. width of rear doors	1282			
Max. height of rear doors	1220			

Crew Van				
(mm)	М	XL		
Max. load length at mid-height	1352	1700		
Max. load length at floor	2017	2365		
Load width between wheel arches	1258			
Max. load width	1636			
Max. load height	1397			
Load volume m ³	3.2	4		













Glossary of Terms

Plated weight

The maximum weight to which a vehicle or an axle may be loaded, determined either by the design of the components or by legislation. All commercial vehicles must carry a manufacturer's 'plate' showing the vehicle and axle gross 'plated weights'. It is an offence to drive a vehicle in a condition where any of these weights are exceeded.

Kerb weight

The Minimum Mass minus the driver's weight. When Kerb Weight used, driver weight is included within the Maximum Indicative Payload weight.

Minimum Mass

Minimum Mass ('Mass in running order' on Certificate of Conformity and 'Mass in Service' on V5C form) is defined according to European Type Approval and include all fluids, tools and 90% fuel load/EV battery. It is minimum mass for this variant and does not consider local specification/trim or deletable options (specific to the vehicle). Weights are also subject to manufacturing tolerances (EU Legislation allows 5% tolerance).

Gross Vehicle Weight (GVW)

The total permissible weight of a vehicle including payload and passengers, as shown on the manufacturer's plate.

Gross Combination Weight (GCW)

The maximum permissible weight of a vehicle, including payload and passengers, combined with the total weight of any trailer it is towing. The maximum GCW weight limit is quoted on the vehicle plate and must not be exceeded.

Payload

The total permissible weight that can be carried without exceeding the vehicle's plated weight. Payload does not include driver but does take into consideration specification/trim level:

Weights are also subject to manufacturing tolerances (EU Legislation allows 5% tolerance). Payload does not consider any additional options that a customer may order.

Roof loads

Roof load should not exceed 100kg including the weight of the roof rack/carrier.

Maximum towing weight

The maximum weight of any trailer and its load which may be towed within the limit of the vehicle's plated Gross Combination Weight (GCW). It is based on the ability of the vehicle – at full GCW - to restart on a 12% gradient, which is approximately 1 in 8.3, at sea level. At altitudes above 1500 metres, the engine output may drop with a corresponding reduction in towing capability. It is the operator's responsibility to ensure that the trailer noseweight does not cause the rear axle plated weight of the towing vehicle to be exceeded.

Always fit Citroën towing attachments and accessories available from your Citroën **Commercial Vehicle Retailer. They are designed** specifically for Citroën models and carry a 12-month warranty.

Commercial Vehicle Categories

Differences between M1/N1 and M2/N2 (Vehicles with GVW above 3500kg)

Category M: Passenger carriers

Category N: Goods vehicles

Category N1: Vehicles designed and constructed for the carriage of goods and having a maximum mass not exceeding 3.5 tonnes.

Category N2: Vehicles designed and constructed for the carriage of goods and having a maximum mass exceeding 3.5 tonnes but not exceeding 12 tonnes.

Specific differences, all M2/N2 require the following:

Speed limiter: All M2/N2 vehicles are legally required to be speed limited. M2 to 62mph and N2 to 56mph.

Conversions

Body builders requiring conversion guidance including 2D drawings & 3D CAD should establish an account at www.converters-and-stellantis.com



















Citroën & You

A network of Citroën Van Retailers, Authorised Repairers and Parts Distributors are equipped and trained to meet the needs of today's Citroën customer.

Retailers can offer advice on vehicle funding; via Leasys with packages such as Contract Hire, Finance Lease or Lease Purchase for Business Users, or via Citroën Financial Services with Hire Purchase or Citroën Personal Contract Purchase for Retail buyers.

In addition Authorised Repairers have a team of technicians skilled in the care and maintenance of Citroën products.

Delivery and number plates

There is a standard charge for delivery with number plates as follows:

Citroën Berlingo & Berlingo Van, Dispatch and Relay: £1,074.17 exc. VAT (£1,289 inc. VAT)

These prices are exclusive of Vehicle Excise Duty and the Government First Registration Fee. Where delivery is not made to the customer at the Retailer's premises, a further charge may be made at the Retailer's discretion.

Vehicle Excise Duty

V.E.D. rate for all commercial vehicles up to and including 3,500kg G.V.W.: £345 V.E.D. rate for all commercial vehicles above 3,500kg For further information, please contact your local G.V.W.: £171

Vehicle conversions

Conversions of vehicles supplied by Citroën UK are carried out by independent companies to suit the needs of individual customers. In all cases, the converter company is responsible for:

- Ensuring that the converted vehicle conforms to all legislation in force at the time
- The suitability of the conversion carried out, in agreement with the customer
- The quality of design and workmanship of the conversion
- Claims under guarantee relating to the conversion

incurred in respect of the works carried out by such independent companies, and customers must assure themselves of the suitability, quality and legal conformity of such conversion works.

Citroën Fleet and Business sales

All Citroën New Van Retailers are dedicated to meeting the specialist needs of both the fleet and business buyer. Their comprehensive service can include advice on important business vehicle decisions, such as alternative acquisition methods, disposal of existing vans, priority servicing and much more. In short, their expertise aims to provide a 'total transport solution' for all your fleet or business vehicle needs.

For more information on Citroën fleet and business nationwide recovery for both van and passengers, sales please contact your local Citroën Retailer or click here

Leasys

Leasys is the proud Business Contract Hire partner of accidents and punctures/wheel changes. Citroën and consequently, can provide quick vehicle delivery to keep your business mobile.

Specialised in Medium to Long-Term Leasing options and Fleet Management solutions for businesses of all sizes, Leasys lead mobility by offering sustainable and innovative solutions designed around customers, for a best-in-class experience. Their team of experts can personally support you and provide dedicated consultation.

Leasys is equally owned by Stellantis and Crédit Agricole Consumer Finance and is a member of the British Vehicle Rental and Leasing Association (BVRLA)

Citroën Retailer or **Click here**.

Comprehensive Warranty

Every new Citroën van offers the benefit of a three year* warranty package, plus a five year antiperforation** warranty and a two year paint warranty. months and 10,000 to 100,000 miles.

In addition, the ë-Berlingo, ë-Dispatch and ë-Relay offer a manufacturer's battery warranty of eight years/100,000 miles up to 70% charging capacity.

- * Two years' unlimited mileage manufacturer's warranty. No-fee customer option of one year's Retailer provided warranty, only on vehicles sourced from Citroën UK Limited. Note: Retailer provided warranty is limited to 100,000 miles for all commercial vehicles including motorhomes and other converted vehicles.
- ** Against all internal to external perforation to bodywork or underbody on condition the van undergoes an inspection by a Citroën franchised Retailer on its second and fourth anniversaries.

Citroën Assistance

In response to a free telephone call in the UK, Citroën Assistance brings rapid expert roadside assistance to you in an emergency.

It comes free of charge for a full year, from date of vehicle registration, and operates 24 hours a day in all parts of the UK and Europe. Services include a home call service, replacement vehicle, hotel accommodation and vehicle storage if required. You can also purchase additional Citroën Assistance via your local Citroën Retailer at any time. Please note, Citroën Assistance only applies to incidents covered by the new vehicle warranty, and excludes

non-vehicle faults, such as running out of fuel, mis-fuelling, loss of keys, lock-ins, road traffic ë-Berlingo, ë-Dispatch and ë-Relay comes with a free of charge three year Citroën Assistance starting from the date of registration.

For more details please <u>click here</u>

Servicing

Available up to one year from your vehicle's registration date, but before its first chargeable service, a Citroën Servicing package enables you to pay in advance for:

- Scheduled Servicing[†]
- Annual Service(s)† for vehicles with a two year service plan
- Brake Fluid Replacement[†]

This package can be personalised depending on your needs, with options ranging from 12 to 60

For a single fee or low monthly payments, you can put yourself in control of your maintenance costs. Depending on your needs, you can choose from a package that covers you between 12 and 48 months and between 10,000 and 150,000 miles and provides you with:

Scheduled Servicing[†]

Maintenance

- Periodic Maintenance[†]
- Wear and Tear Cover The replacement of friction materials such as brake pads, discs, wiper blades, clutch and other such items needed to keep you and your vehicle on the move
- Citroën Assistance, provided by the AA, includes: Roadside & At Home Assistance, Recovery, Onward Travel and European Cover
- MOT test fees

Why not add the following option to your chosen package:

- Replacement of worn tyres, including wheel balancing (includes puncture repairs)
- Replacement vehicle whilst yours is being serviced or MOT'd

Rest assured that all Maintenance and Servicing work will be carried out by qualified Citroën Technicians at any Citroën Authorised Repairer within the UK, using only Citroën Original Equipment and Approved Parts.

For further information, please contact your Citroën Retailer.

Citroën Motor Insurance

Citroën Insurance has been designed specifically for our vehicles. You don't just get repairs you get Citroën expertise, service, quality and parts. You see, where other insurers see a vehicle, we see a Citroën.

So, when the time comes to renew your insurance cover, call Citroën Insurance on 0370 024 2725. (Lines open 8am-8pm weekdays, 9am-5pm Saturdays)

Alternatively, visit www.citroen.co.uk for more information or to apply online.

Citroën Insurance policies are underwritten by U K Insurance Limited, Registered office: The Wharf, Neville Street, Leeds, LS1 4AZ. Registered in England & Wales No. 1179980. U K Insurance Limited is authorised by the Prudential Regulation Authority and regulated by the Financial Conduct Authority and the Prudential Regulation Authority. Citroën Insurance is a trading style of PSA Finance UK Limited (company registration number: 01024322) having its registered office at 61 London Road, Redhill, Surrey, RH1 1QA.

Internet

Click here to visit the Citroën Website for full information on all Citroën products and offers available in the UK, together with details of our environmental and recycling policies. Or **click here** to contact Citroën directly. Alternatively, for further information, please contact your Citroën Retailer.

Citroën Connected Services

Vehicles equipped with the Citroën Connect box have an embedded SIM card.

This means that as well as safety features, Citroën drivers can subscribe to a range of connected services:

- Real Time Traffic and Speedcam alerts: with live data to enhance the Citroën Connect Nav system
- Remote access to lock or unlock the vehicle's doors from a smartphone
- E-remote Control: remote management of electric vehicle charging and temperature
- And much more!

Service availability depends on the hardware fitted on each vehicle. For more information click here.









ENQUIRY



To find out more visit citroen.co.uk



nothing moves us like Citroën

To find out more about Motability, please contact your local retailer or click here

NOTE: Every endeavour has been made to ensure that the information, including prices, contained in this leaflet was accurate at the time of publishing May 2025. The Company however, reserves the right, whilst preserving the essential characteristics of the models described, to introduce at any time modifications, changes of details, equipment or accessories as may be considered necessary to improve the models described or for any other reason of a constructional or operational nature.















